


# KHX1800C9D3K2/2G

2GB (1GB 128M x 64-Bit x 2 pcs.) DDR3-1800MHz CL9 240-Pin DIMM Kit



### **DESCRIPTION**

Kingston's KHX1800C9D3K2/2G is a kit of two 128M x 64-bit 1GB (1024MB) DDR3-1800MHz CL9 SDRAM (Synchronous DRAM) memory modules, based on eight 128M x 8-bit DDR3 FBGA components per module. Total kit capacity is 2GB. Each module kit has been tested to run at DDR3-1800MHz at a low latency timing of 9-9-9-27 at 1.7V to 1.9V. The SPDs are programmed to JEDEC standard latency DDR3-1333MHz timing of 9-9-9 at 1.5V. Each 240-pin DIMM uses gold contact fingers and requires +1.5V. The JEDEC standard electrical and mechanical specifications are as follows:

## **SPECIFICATIONS**

| CL(IDD)   | 9 cycles                       |
|---|--------------------------------|
| Row Cycle Time (tRCmin)                             | 49.5ns (min.)                  |
| Refresh to Active/Refresh<br>Command Time (tRFCmin) | 110ns                          |
| Row Active Time (tRASmin)                           | 36ns (min.)                    |
| Power   | 1.080 W (operating per module) |
| UL Rating   | 94 V - 0                       |
| Operating Temperature                               | 0° C to 85° C                  |
| Storage Temperature                                 | -55° C to +100° C              |
|   |                                |

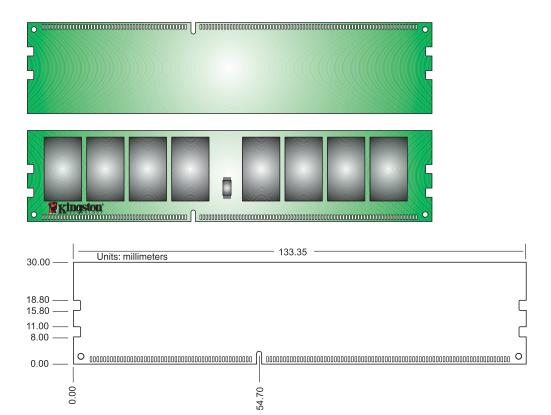
#### **FEATURES**


- JEDEC standard 1.5V ± 0.075V Power Supply
- VDDQ =  $1.5V \pm 0.075V$
- 667MHz fCK for 1333Mb/sec/pin
- · 8 independent internal bank
- Programmable CAS Latency: 5,6,7,8,9,10
- · Posted CAS
- Programmable Additive Latency: 0, CL 2, or CL 1 clock
- Programmable CAS Write Latency(CWL) = 7(DDR3-1333)
- · 8-bit pre-fetch
- Burst Length: 8 (Interleave without any limit, sequential with starting address "000" only), 4 with tCCD = 4 which does not allow seamless read or write [either on the fly using A12 or MRS]
- · Bi-directional Differential Data Strobe
- Internal(self) calibration: Internal self calibration through ZQ pin (RZQ: 240 ohm ± 1%)
- · On Die Termination using ODT pin
- Average Refresh Period 7.8us at lower than TCASE 85°C, 3.9us at 85°C < TCASE ≤ 95°C</li>
- Asynchronous Reset
- PCB: Height 1.180" (30.00mm), single sided component

Continued >>

continued HyperX

### **MODULE DIMENSIONS:**





# FOR MORE INFORMATION, GO TO WWW.KINGSTON.COM

All Kingston products are tested to meet our published specifications. Some motherboards or system configurations may not operate at the published HyperX memory speeds and timing settings. Kingston does not recommend that any user attempt to run their computers faster than the published speed. Overclocking or modifying your system timing may result in damage to computer components.